20 25 Sustainable Sponsorship

Online publication, Statistics Report





The Association of Mediterranean Cruise Ports

Contact: +34 680 40 52 63 secretariat@medcruise.com www.medcruise.com


MedCruise Statistics Report Online publication sponsorship

The most useful database and analysis of the trends recorded in the second largest cruise region in the world, the Med and its adjoining seas, during the past year

• Circulated to 1,300 unique emails

+300 cruise company executives+350 international journalists+50 international associations leaders

Shared on the MedCruise website and social media







Link to the digital edition of the MedCruise Statistics Report 2024


- Includes: Cruise activities in MedCruise Ports, data, figures, maps and tables
- Shows clearly the **status of cruise activities in the Mediterranean** and its adjoining seas over the past year
- Reveals market trends
- Enables our port members, associate members and the cruise industry to better understand current challenges
- Helps to adjust to dynamic market structures and solutions

MedCruise Statistics Report Online publication sponsorship

MedCruise members only

1.Spread/Double page AD

€3,100



ubie page Ab

Width: 42cm Height: 29,7cm

RGB File type

Colour profile

Resolution

PDF


300DPI

position:
after the index

Premium

2. Spread/Double page AD

€2,300




Size Colour profile

Width: 42cm RGB
Height: 29,7cm File type
Resolution PDF

Position:
Anywhere
within the
publication

3. Single page AD

€1,550



Size

300DPI

300DPI

Width: 21cm Height: 29,7cm

Resolution

RGB

File type


Colour profile

PDF

Position: Anywhere within the publication

4. Half page AD

€950



Size

300DPI

Width: 21cm Height: 15cm **Colour profile** RGB

File type

Resolution PI

PDF

Position: Anywhere within the publication